
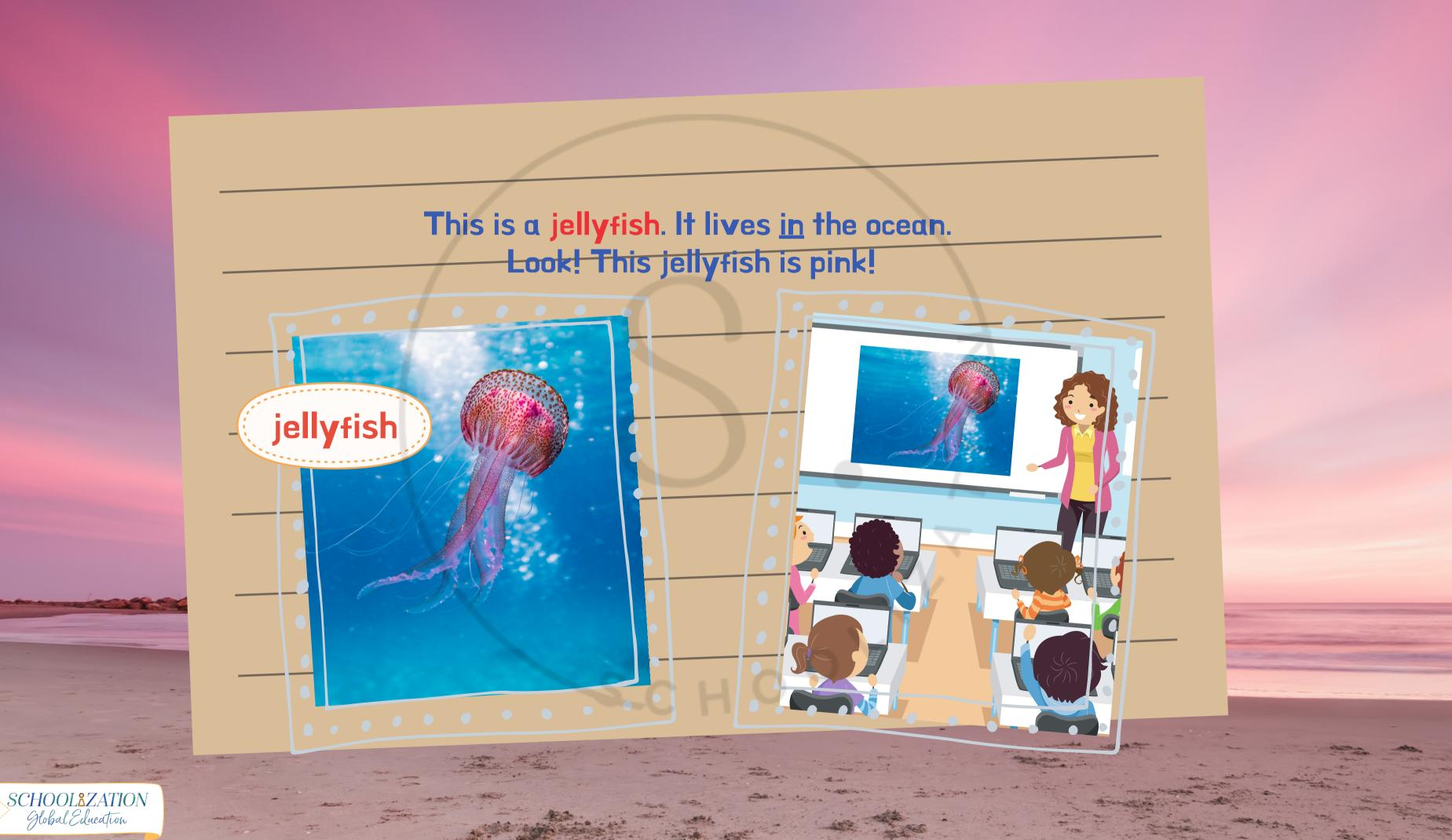




Today, Ms. Stow's class learns about the ocean. Many different animals live in the ocean. Can you think of any?





This is a starfish. It is <u>on</u> the sand. How many arms does it have? starfish sand SCHOOLSZATION Global Education



This is seaweed. You can see it in the ocean. You can see it <u>on</u> the sand. seaweed He start • •





Match the Sea Animals

starfish jellyfish seaweed





CHAPTER 1 A TRIP TO THE BEACH

The boys and girls of Miss Stow's class visit the beach. They learn about the ocean.

Some are brown, some are white. What colors can you find?"





"Look, boy and girls," says Ms. Stow, "These are seashells. Look at the different shapes and colors."

Tina finds a seashell, "This shell is many colors: purple, white, and brown!" "Wow, Tina. That shell is very colorful!

> The students walk on the sand together. "Ms. Stow! What's that brown and green stuff?" asks Tod.





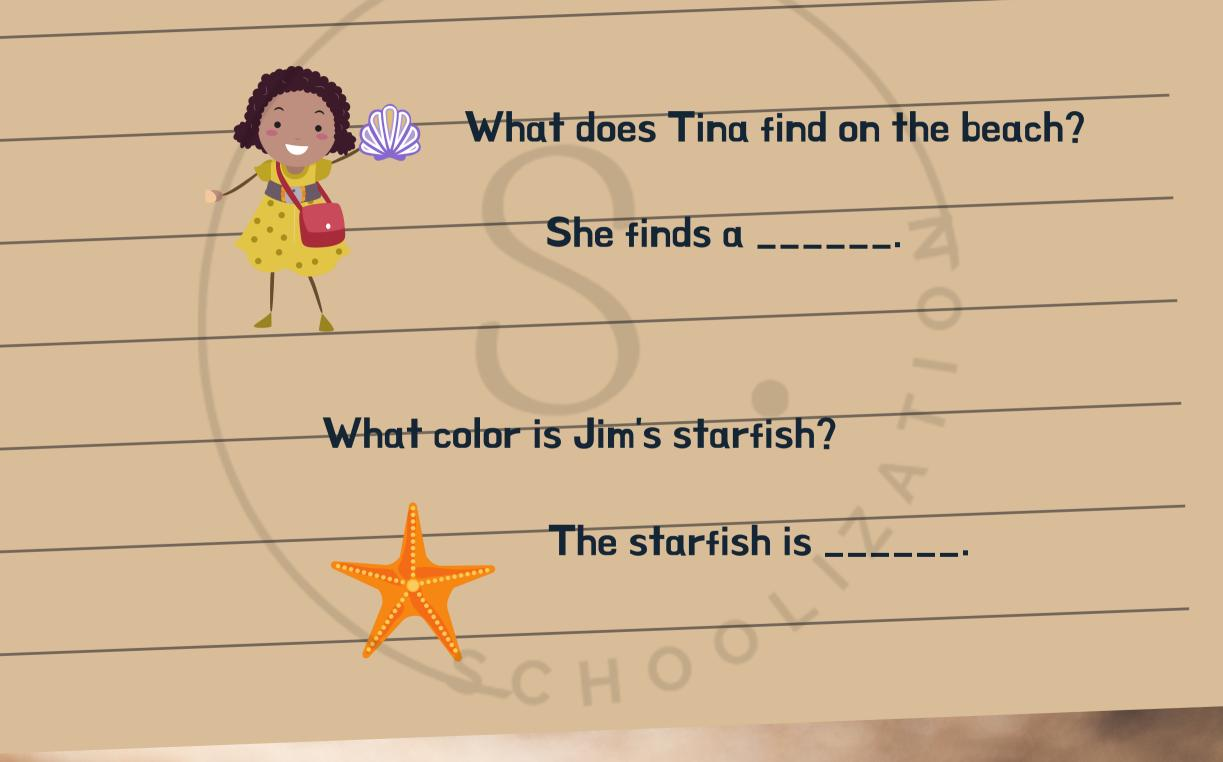
"That is seaweed. You can see it in the ocean. You can see it on the sand." Look next to the seaweed!"

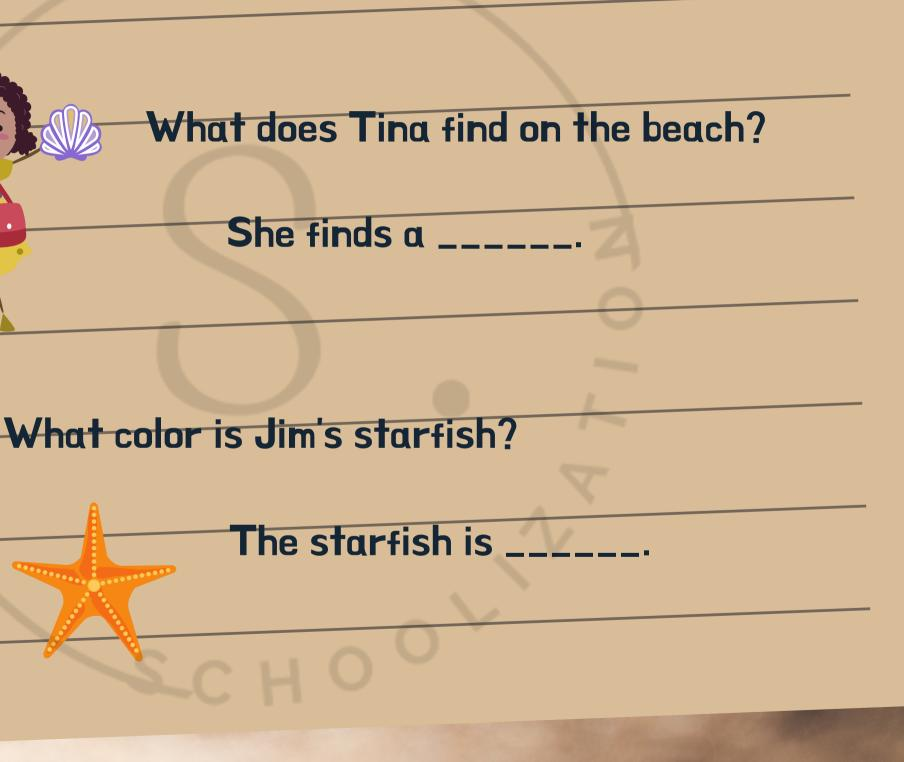
"Look! There's a starfish next to this seaweed!" says Jim. "Wow! It's orange! It's so pretty!"

> The boys and girls have a good time at the beach. It's time to go back to school.











and the second second



CHAPTER 2 AN OCEAN MURAL



"I want to paint the sand," says Bill. "I want to paint the colorful seashells on the sand!" says Tina.

Teaching Tips: S reads the story. T assists when need

IL ZODI

SCHOOL⁸ZATION

Global Education



"What sea animals do you want to paint? "I want to paint a jellyfish!" says Flo. "I want to paint a seahorse!" says Linda.

"Good job, everyone," says Miss Stow. "Tomorrow we will paint the mural."

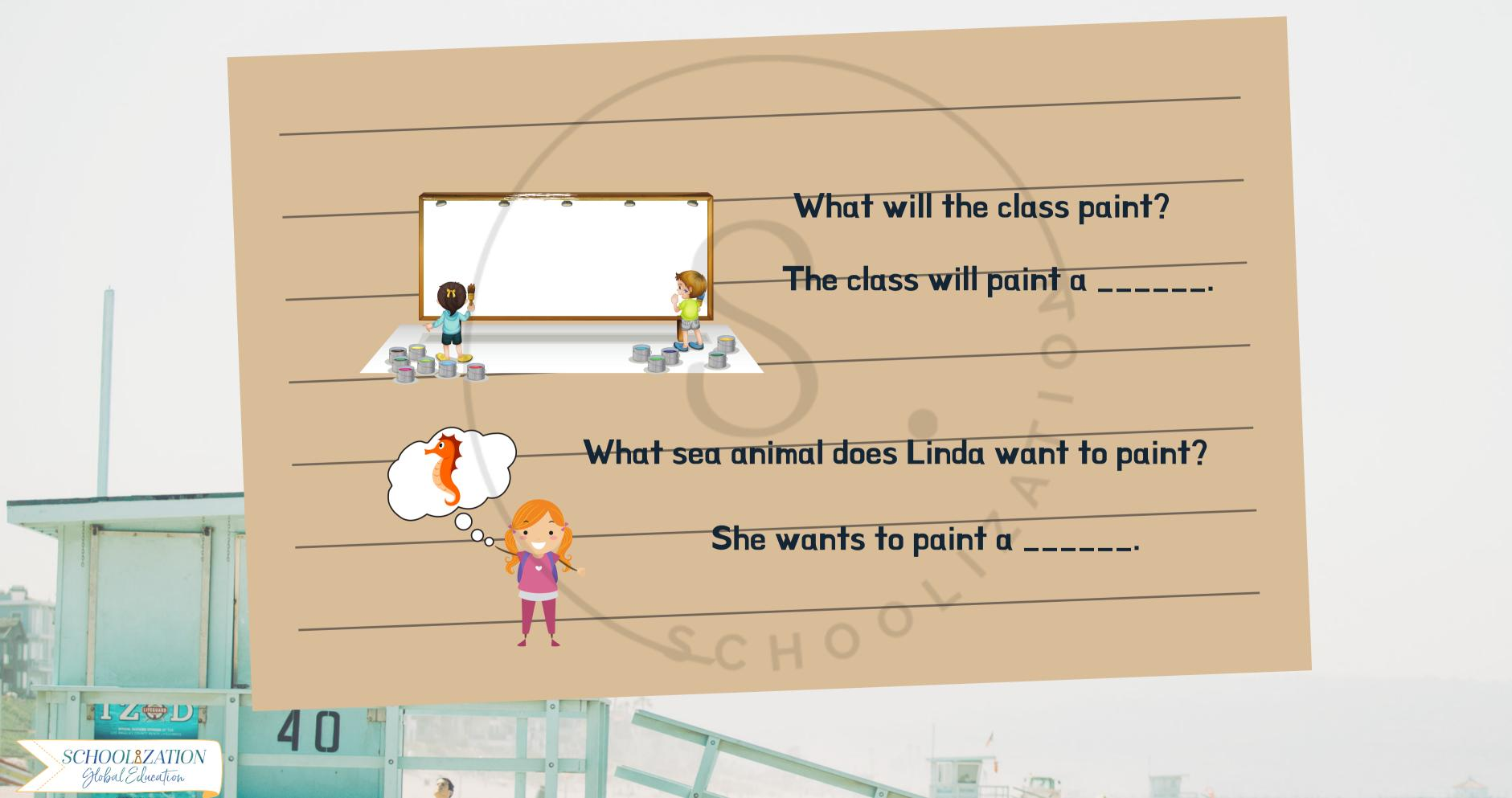
IL ZODI

SCHOOL⁸ZATION Global Education

41







CHAPTER 3 LET'S PAINT THE BEACH!

The boys and girls begin to paint the ocean mural. Miss Stow puts the paint and paintbrushes on the table. Bill paints the sand brown .



Tod paints the seaweed. He mixes brown and green colors. Linda paints a yellow and orange seahorse.





Flo puts her paintbrush into the blue paint jar. She paints a blue jellyfish next to the seahorse.



Tina paints the seashells on the beach. "Oh no! There's no purple paint!" says Tina.





"Don't worry, Tina," says Miss Stow. "You can mix red and blue to make the color purple." "Oh, that's right! Purple is a secondary color!" says Tina.



"It's time to paint the big, blue ocean," says Miss Stow. The class paints the ocean together. The mural is done!



